



Resource equities: strong run, recent softening

Explorers & Juniors (have been) thriving

Cycle signals: mature stage

Super hot equity market

Equity MarketSuper Hot

Australia



ASX All Ordinaries

+56%

(since Jan 2016)

+67%

(since Mar 2020)

Mining



ASX 100 Resources

+132%

(since Jan 2016)

+46%

(since Mar 2020)

Out of this world



NASDAQ

+223% (since Jan 2016)

+111% (since Mar 2020)

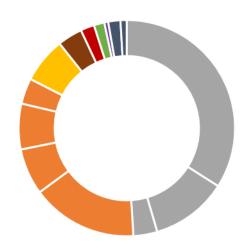
SOURCE: IRESS Data

Jostling for Position

ASX100 Resources Index

January 2016
Capitalisation

A\$145B

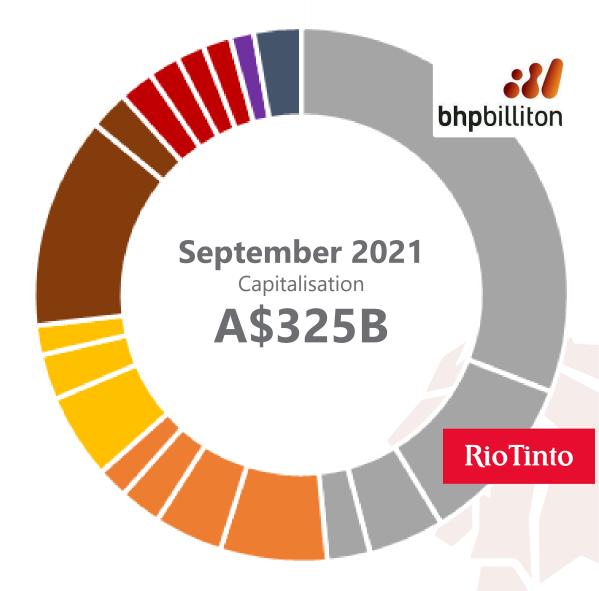




- \$3.6B

+ \$54.4B

(Evolution, Northern Star, IGO, Oz Minerals, Lynas, Min Res, Soul Pats)



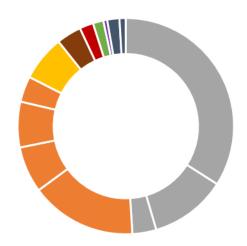
Jostling for Position

Metals

ASX100 Resources Index

January 2016
Capitalisation

A\$145B





Iron Ore



RioTinto

bhpbilliton



Gold

Energy

Boom to date

ASX100 Resources VS Small Resources



ASX Small Resources

2.7x

ASX100 Resources

2.3x

Lion Clock Time





2021 Large Mining **IPOs**

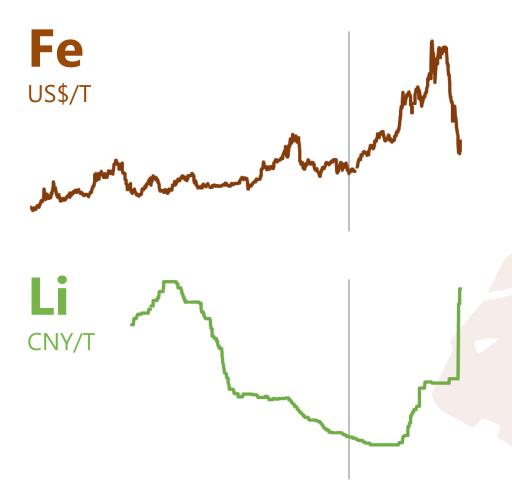
Commodities

2016-2021



March 2020: COVID Crash

Mostly a turning point





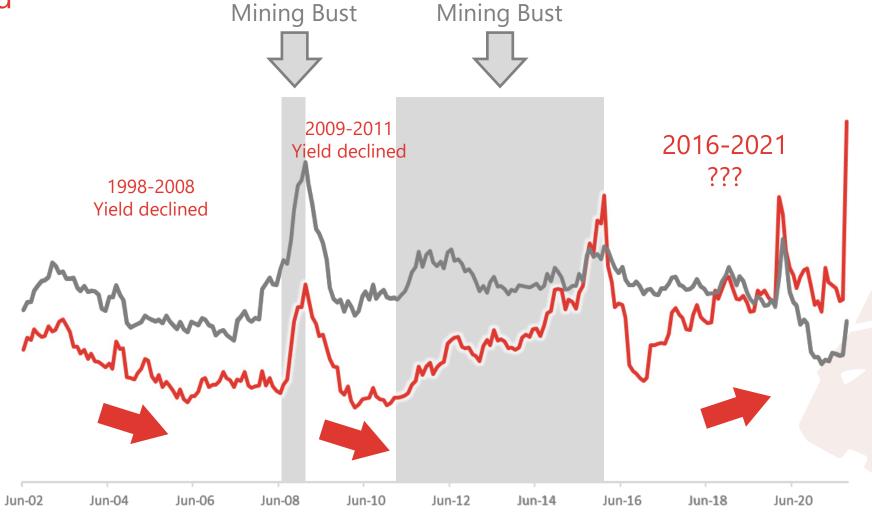
Pushing out dividends

Dividend yield



Vs

ASX200



What is Missing?

- ✓ Growth oriented thinking
- ✓ Commodity price stimuli
- √ Uber-supportive equity market

× Hostile and Irresponsible

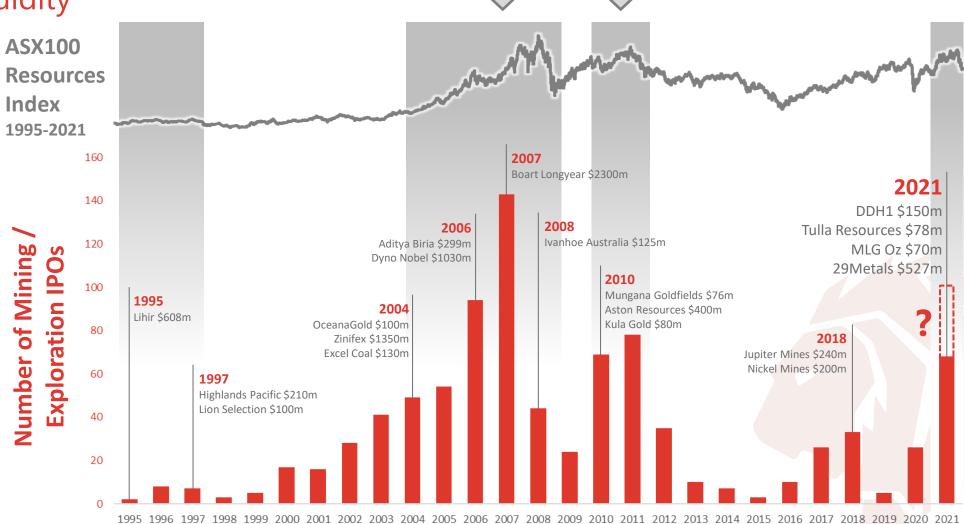
ASX Gold Index Cashflows VS Gold price

Capex is coming





Mining boom peak years



On the look out

Expectations



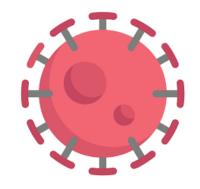
1. Exploration



3. China



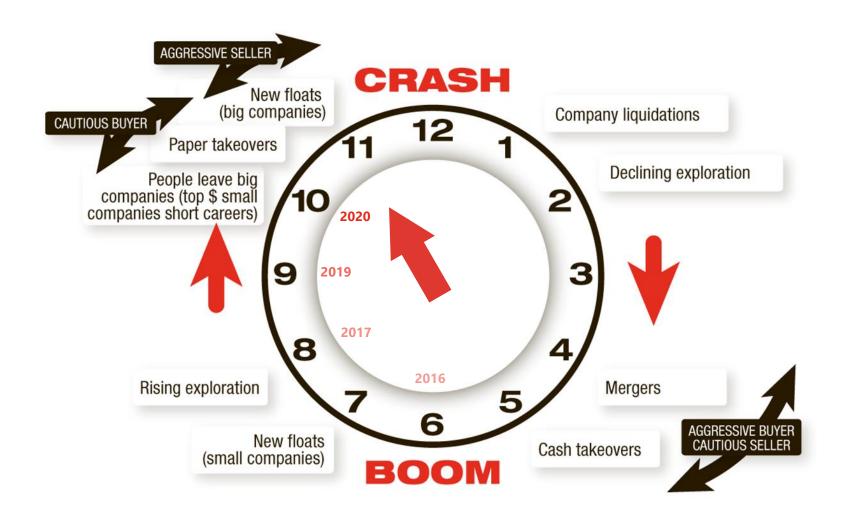
2. M&A and Growth



4. COVID-19

Liquidity shows: last leg of the cycle

Large and rapid equity performance, until it stops...



ASX:LSX

